# SANTOSH Deemed to be University



1.4.1 Mechanism is in place for obtaining structured feedback on curricula / syllabi from various stakeholders

# Structured Feedback received

S. No.	Courses Implemented	Page No.
1.	Student Feedb	pack
	Year 2017-2018	1-2
	Year 2018-2019	3 - 4
	Year 2019-2020	5 - 9
	Year 2020-2021	10 - 12
	Year 2021-2022	13 - 14

S. No.	Courses Implemented	Page No.
2.	Teachers Feed	back
	Year 2017-2018	15 - 16
	Year 2018-2019	17 - 18
	Year 2019-2020	19 - 20
	Year 2020-2021	21 - 23
	Year 2021-2022	24 - 26

S. No.	Courses Implemented	Page No.
3.	Alumni Feedb	ack
	Year 2017-2018	27 - 28
	Year 2018-2019	29 - 30
	Year 2019-2020	31 - 32
	Year 2020-2021	33 - 34
	Year 2021-2022	35 - 36

S. No.	Courses Implemented	Page No.
4.	Employer Feed	back
	Year 2017-2018	37 - 38
	Year 2018-2019	39 - 40
	Year 2019-2020	41 - 42
	Year 2020-2021	43 - 44
	Year 2021-2022	45 - 46

S. No.	Courses Implemented	Page No.				
5.	Professionals Feedback					
	Year 2021-2022	47 - 48				



(Established u/s 3 of the UGC Act, 1956)
No.1 Santosh Nagar, Ghaziabad-201 009, NCR Delhi,
Ph. No. 0120-2743419 Fax No. 0120-2741140 Email-ID: santosh@santoshuniversity.com

## **FEEDBACK FORM**

- 1. Name:-
- 2. Students / Teachers / Alumni
- 3. Year/ Batch:-
- 4. Course MBBS/ BDS:-

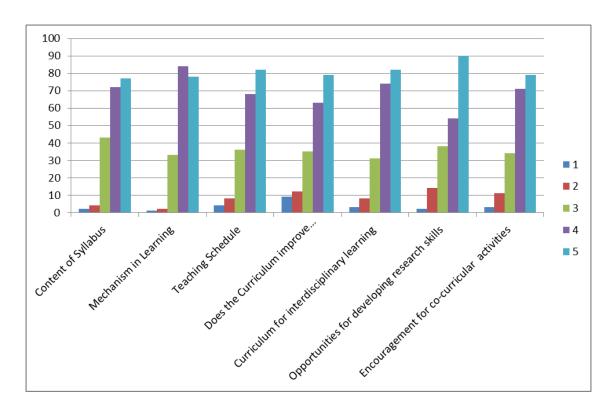
# **Rating Scale 1-5 (5 being Highest)**

1.	Content of Syllabus			
2.	Mechanism in Learning			
3.	Teaching Schedule			
4.	Does the Curriculum improve communication skill			
5.	Curriculum for interdisciplinary learning			
6.	Opportunities for developing research skills			
7.	Encouragement for co-curricular activities			

# Analysis of Student Feedback on curriculum 2017-18

Total no. feedbacks (n) = 198

	()						
1.	Content of Syllabus	2 (1.01%)	4 (2.02%)	43 (21.71%)	72 (36.36%)	77 (38.88%)	
2.	Mechanism in Learning	1 (0.50%)	2 (1.01%)	33 (16.66%)	84 (42.42%)	78 (39.39%)	
3.	Teaching Schedule	4 (2.02%)	8 (4.04%)	36 (18.18%)	68 (34.34%)	82 (41.41%)	
4.	Does the Curriculum improve communication skill	9 (4.54%)	12 (6.06%)	35 (17.67%)	63 (31.81%)	79 (39.89%)	
5.	Curriculum for interdisciplinary learning	3 (1.51%)	8 (4.04%)	31 (15.65%)	74 (37.37%)	82 (41.41%)	
6.	Opportunities for developing research skills	2 (1.01%)	14 (7.07%)	38 (19.19%)	54 (27.27%)	90 (45.45%)	
7.	Encouragement for co-curricular activities	3 (1.51%)	11 (5.55%)	34 (17.17%)	71 (35.85%)	79 (39.89%)	





- 1. Name: -
- 2. Faculty/ Students: -
- 3. Year/ Batch: -
- 4. Course BDS/ MBBS: -

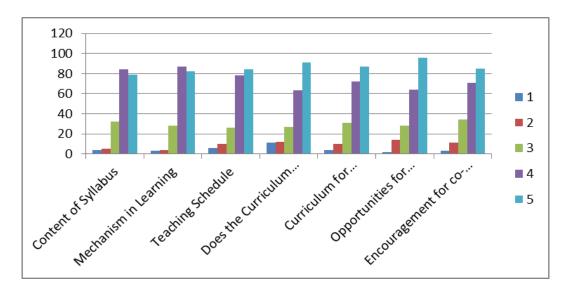
#### Rating Scale 1-5 (5 being Highest)

1.	Content of Syllabus			
2.	Mechanism in Learning			
3.	Teaching Schedule			
4.	Does the Curriculum improve communication skill			
5.	Curriculum for interdisciplinary learning			
6.	Opportunities for developing research skills			
7.	Encouragement for co-curricular activities			

## Analysis of Student's Feedback on curriculum 2018-19

Total No. of feedbacks (n) = 204

	Criteria	1	2	3	4	5
1.	Content of Syllabus	4 (1.96%)	5 (2.45%)	32 (15.68%)	84 (41.17%)	79 (38.72%)
2.	Mechanism in Learning	3 (1.47%)	4 (1.96%)	28 (13.72%)	87 (42.64%)	82 (40.19%)
3.	Teaching Schedule	6 (2.94%)	10 (4.90%)	26 (12.74%)	78 (38.23%)	84 (41.17%)
4.	Does the Curriculum improve communication skill	11 (5.39%)	12 (5.88%)	27 (13.23%)	63 (30.88%)	91 (44.60%)
5.	Curriculum for interdisciplinary learning	4 (1.96%)	10 (4.90%)	31 (15.19%)	72 (35.29%)	87 (42.64%)
6.	Opportunities for developing research skills	2 (0.98%)	14 (6.86%)	28 (13.72%)	64 (31.37%)	96 (47.05%)
7.	Encouragement for co- curricular activities	3 (1.47%)	11 (5.39%)	34 (16.66%)	71 (34.80%)	85 (41.66%)





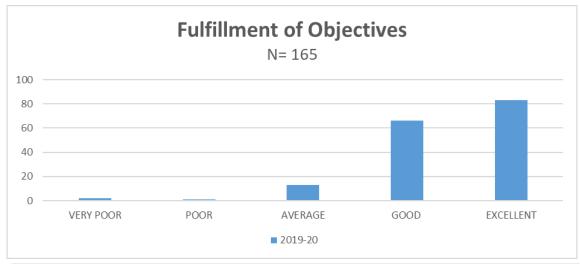
- 1. Name: -
- 2. Faculty / Students/ Alumina/: -
- 3. Year/ Batch: -
- 4. Course BDS/ MBBS: -

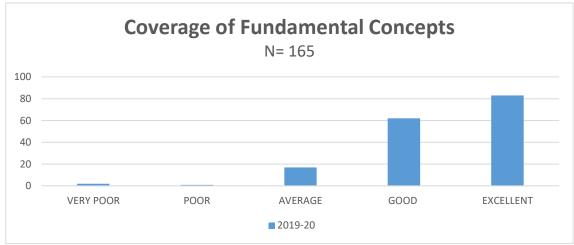
# Rating Scale 1-5 (5 being Highest)

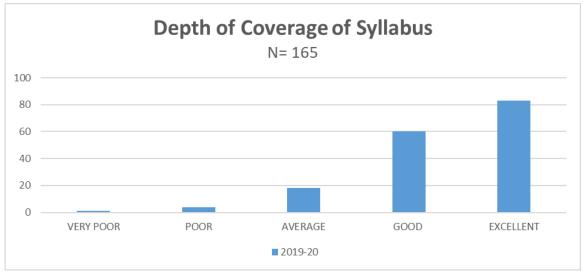
1.	Fulfillment of Objectives			
2.	Coverage of Fundamental Concepts			
3.	Depth of Coverage of Syllabus			
4.	Relevance with Practical/ Lab Work			
5.	Applicability in Life Situations			
6.	Overall Rating of the Curriculum			
7.	Availability of text and reference books in libraray			
8	Institutional Motivation For Co-curricular Activities			
9	Ambience Of Classroom While Studying			

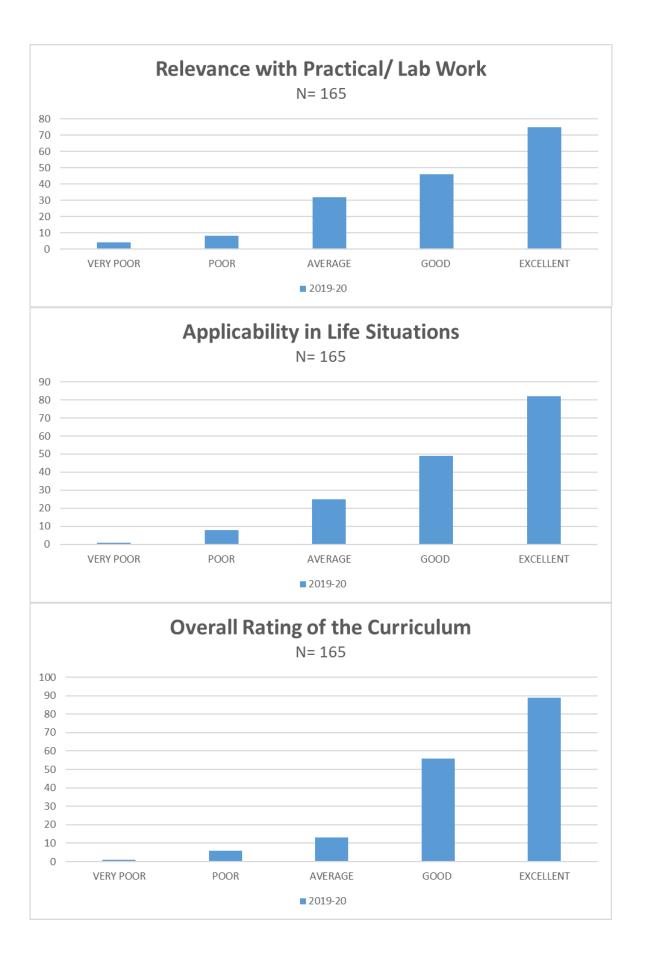
#### STUDENTS FEEDBACK RESPONSES- 2019-20

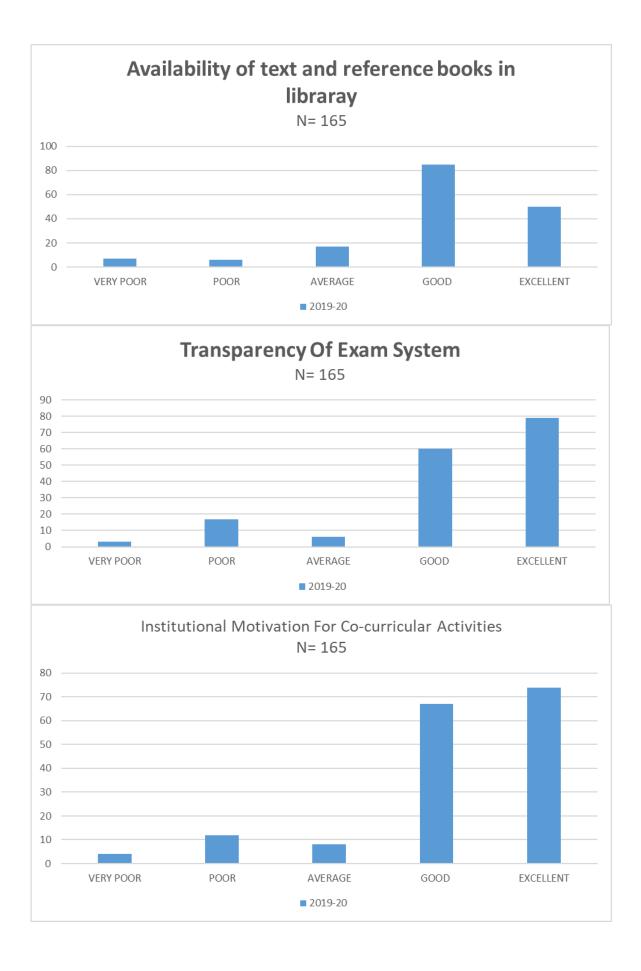
(1 - Poor, 2- Fair, 3 - Good, 4 - Very Good, 5 - Excellent)

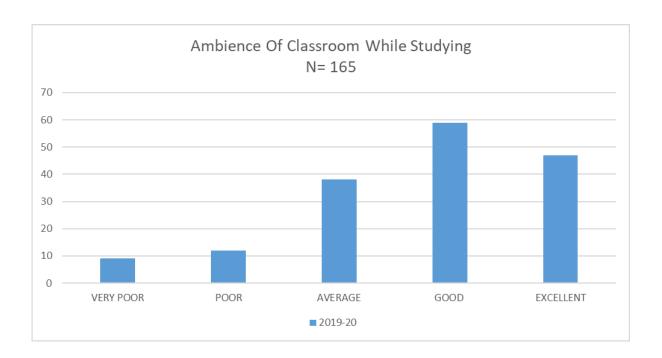














## **STUDENT FEEDBACK FORM ON CURRICULUM 2020-21**

	1	2	3	4	5
Teacher covered the entire subject					
Teacher discussed the topic in detail					
Teacher has deep subject knowledge					
Teacher clearly communicated the concept					
Teacher inspired me by his subject knowledge					
Punctuality of the teacher					
Engaged the full duration of the class					
Teacher came with full preparation					
Teacher gave practical illustration					
Teacher encouraged student participation					
Teacher used modern teaching aids					
Teacher encouraged and valued disagreement					
Teacher gave real life situations					
Teacher was friendly and helpful					
Teacher conducted assessment process as scheduled					
Teacher conducted quiz, seminars, assignments, presentations					
Teacher is fair enough and unbiased					
Overall rating of the teacher					



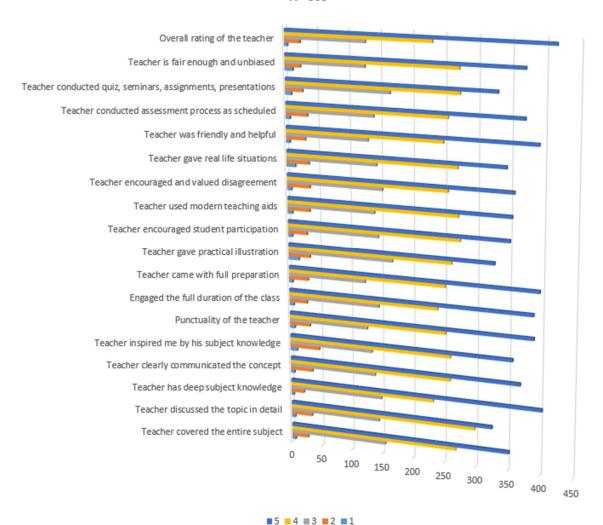
## **ANALYSIS OF STUDENT FEEDBACK FORM ON CURRICULUM 2021-22**

## N= 808

	1	2	3	4	5
Teacher covered the entire subject	6	27	155	268	352
	(0.74%)	(3.34%)	(19.18%)	(33.16%)	(43.56%)
Teacher discussed the topic in detail	6	34	145	298	325
	(0.74%)	(4.20%)	(17.94%)	(36.88%)	(40.22%)
Teacher has deep subject knowledge	4	21	149	232	402
	(0.49%)	(2.59%)	(18.44%)	(28.71%)	(49.75%)
Teacher clearly communicated the	6	36	139	259	368
concept	(0.74%)	(4.45%)	(17.20%)	(32.05%)	(45.54%)
Teacher inspired me by his subject	11	48	134	259	356
knowledge	(1.36%)	(5.94%)	(16.58%)	(32.05%)	(44.05%)
Punctuality of the teacher	8	33	127	252	388
	(0.99%)	(4.08%)	(15.71%)	(31.18%)	(48.01%)
Engaged the full duration of the class	7	29	146	239	387
	(0.86%)	(3.58%)	(18.06%)	(29.57%)	(47.89%)
Teacher came with full preparation	6	31	124	251	396
	(0.74%)	(3.83%)	(15.34%)	(31.06%)	(49.00%)
Teacher gave practical illustration	17	35	168	261	327
	(2.10%)	(4.33%)	(20.79%)	(32.30%)	(40.47%)
Teacher encouraged student	7	31	146	274	350
participation	(0.86%)	(3.83%)	(18.06%)	(33.91%)	(43.31%)
Teacher used modern teaching aids	8	36	140	271	353
	(0.99%)	(4.45%)	(17.32%)	(33.53%)	(43.68%)
Teacher encouraged and valued	7	37	153	255	356
disagreement	(0.86%)	(4.57%)	(18.93%)	(31.55%)	(44.05%)
Teacher gave real life situations	14	36	144	270	344
	(1.73%)	(4.45%)	(17.82%)	(33.41%)	(43.57%)
Teacher was friendly and helpful	6	31	131	248	392
	(0.74%)	(3.83%)	(16.21%)	(30.69%)	(48.51%)
Teacher conducted assessment	7	35	140	255	371
process as scheduled	(0.86%)	(0.61%)	(17.32%)	(31.55%)	(45.91%)
Teacher conducted quiz, seminars,	10	28	166	273	330
assignments, presentations	(1.23%)	(3.46%)	(20.54%)	(33.78%)	(40.84%)
Teacher is fair enough and unbiased	13	25	127	272	371
	(1.60%)	(3.09%)	(15.71%)	(33.66%)	(45.91%)
Overall rating of the teacher	5	25	128	231	416
	(0.61%)	(3.09%)	(15.84%)	(28.58%)	(51.48%)



#### ANALYSIS OF STUDENT FEEDBACK FORM ON CURRICULUM 2020-21 N= 808





## **STUDENT FEEDBACK FORM ON CURRICULUM 2021-22**

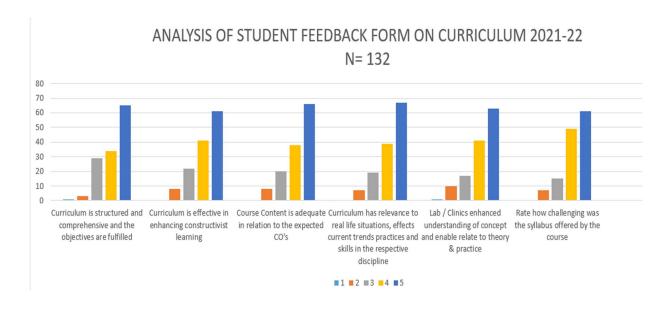
Criteria	1	2	3	4	5
Curriculum is structured and comprehensive and the objectives are fulfilled					
Curriculum is effective in enhancing constructivist learning					
Course Content is adequate in relation to the expected CO's					
Curriculum has relevance to real life situations, effects current trends practices and skills in the respective discipline					
Lab / Clinics enhanced understanding of concept and enable relate to theory & practice					
Rate how challenging was the syllabus offered by the course					



#### **ANALYSIS OF STUDENT FEEDBACK FORM ON CURRICULUM 2021-22**

N= 132

	1	2	3	4	5
Curriculum is structured and	1	3	29	34	65
comprehensive and the	(0.75%)	(2.27%)	(21.96%)	(25.75%)	(49.24%)
objectives are fulfilled					
Curriculum is effective in	0	8	22	41	61
enhancing constructivist learning	(0%)	(6.06%)	(16.66%)	(31.06%)	(46.21%)
Course Content is adequate in	0	8	20	38	66
relation to the expected CO's	(0%)	(6.06%)	(15.15%)	(28.78%)	(50.00%)
Curriculum has relevance to real	0	7	19	39	67
life situations, effects current	(0%)	(5.30%)	(14.39%)	(29.54%)	(50.75%)
trends practices and skills in the					
respective discipline					
Lab / Clinics enhanced	1	10	17	41	63
understanding of concept and	(0.75%)	(7.57%)	(12.87%)	(31.06%)	(47.72%)
enable relate to theory & practice					
Rate how challenging was the	0	7	15	49	61
syllabus offered by the course	(0%)	(5.30%)	(11.36%)	(37.12%)	(46.21%)





- 1. Name: -
- 2. Students / Teachers / Alumni
- 3. Year/ Batch: -
- 4. Course BDS/ MBBS: -

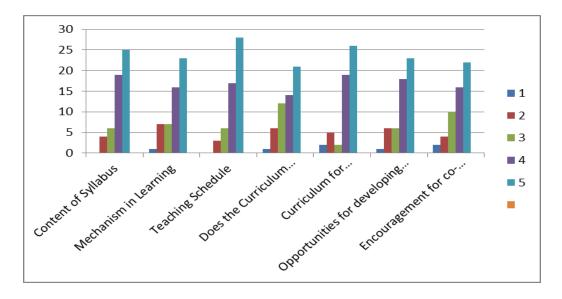
#### Rating Scale 1-5 (5 being Highest)

1.	Content of Syllabus			
2.	Mechanism in Learning			
3.	Teaching Schedule			
4.	Does the Curriculum improve communication skill			
5.	Curriculum for interdisciplinary learning			
6.	Opportunities for developing research skills			
7.	Encouragement for co-curricular activities			

## Analysis of Teacher's Feedback on Curriculum 2018-19

Total No. of feedbacks (n) = 54

	Criteria	1	2	3	4	5
1.	Content of Syllabus	0 (0%)	4 (7.40%)	6 (11.11%)	19 (35.18%)	25 (46.29%)
2.	Mechanism in Learning	(1.85%)	7 (12.96%)	7 (12.96%)	16 (29.62%)	23 (42.59%)
3.	Teaching Schedule	(1.85%) 0 (0%)	3 (5.55%)	6 (11.11%)	17 (31.48%)	28 (51.85)
4.	Does the Curriculum improve communication skill	1 (1.85%)	6 (11.11%)	12 (22.22%)	14 (25.92)	21 (38.88%)
5.	Curriculum for interdisciplinary learning	2 (3.70%)	5 (9.25%)	2 (3.70%)	19 (35.18%)	26 (48.14%)
6.	Opportunities for developing research skills	1 (1.85%)	6 (11.11%)	6 (11.11%)	18 (33.33%)	23 (42.59%)
7.	Encouragement for co- curricular activities	2 (3.70%)	4 (7.40%)	10 (18.51)	16 (29.62%)	22 (40.74%)





- 1. Name: -
- 2. Faculty/ Students: -
- 3. Year/ Batch: -
- 4. Course BDS/ MBBS: -

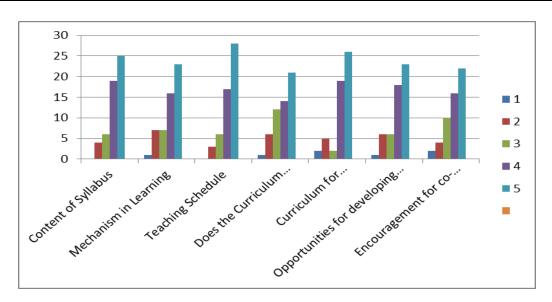
#### Rating Scale 1-5 (5 being Highest)

1.	Content of Syllabus			
2.	Mechanism in Learning			
3.	Teaching Schedule			
4.	Does the Curriculum improve communication skill			
5.	Curriculum for interdisciplinary learning			
6.	Opportunities for developing research skills			
7.	Encouragement for co-curricular activities			

## Analysis of Teacher's Feedback on Curriculum 2018-19

Total No. of feedbacks (n) = 54

	Criteria	1	2	3	4	5
1.	Content of Syllabus	0 (0%)	4 (7.40%)	6 (11.11%)	19 (35.18%)	25 (46.29%)
2.	Mechanism in Learning	(1.85%)	7 (12.96%)	7 (12.96%)	16 (29.62%)	23 (42.59%)
3.	Teaching Schedule	(1.85%) 0 (0%)	3 (5.55%)	6 (11.11%)	17 (31.48%)	28 (51.85)
4.	Does the Curriculum improve communication skill	1 (1.85%)	6 (11.11%)	12 (22.22%)	14 (25.92)	21 (38.88%)
5.	Curriculum for interdisciplinary learning	2 (3.70%)	5 (9.25%)	2 (3.70%)	19 (35.18%)	26 (48.14%)
6.	Opportunities for developing research skills	1 (1.85%)	6 (11.11%)	6 (11.11%)	18 (33.33%)	23 (42.59%)
7.	Encouragement for co- curricular activities	2 (3.70%)	4 (7.40%)	10 (18.51)	16 (29.62%)	22 (40.74%)





- 1. Name: -
- 2. Faculty: -
- 3. Year/ Batch: -
- 4. Course BDS/ MBBS: -

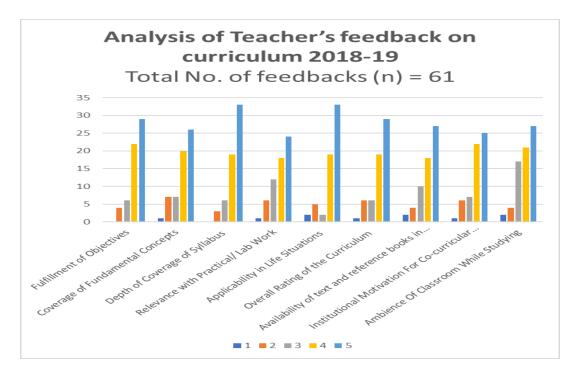
## Rating Scale 1-5 (5 being Highest)

1.	Fulfillment of Objectives			
2.	Coverage of Fundamental Concepts			
3.	Depth of Coverage of Syllabus			
4.	Relevance with Practical/ Lab Work			
5.	Applicability in Life Situations			
6.	Overall Rating of the Curriculum			
7.	Availability of text and reference books in libraray			
8	Institutional Motivation For Co-curricular Activities			
9	Ambience Of Classroom While Studying			

#### Analysis of Teacher's Feedback on curriculum 2019-20

Total No. of feedbacks (n) = 61

	Criteria	1	2	3	4	5
1.	Fulfillment of Objectives	0 (0%)	4 (6.5%)	6 (9.8%)	22 (36.06%)	29 (47.54%
2.	Coverage of	1	7	7	20	26
	Fundamental Concepts	(1.63%)	(11.47%)	(11.47%)	(32.78%)	(42.62%)
3.	Depth of Coverage of	0	3	6	19	33
	Syllabus	(0%)	(4.91%)	(9.83%)	(31.14%)	(54.09%)
4.	Relevance with	1	6	12	18	24
	Practical/ Lab Work	(1.63%)	(9.83%)	(19.67%)	(29.50%)	(39.34%)
5.	Applicability in Life	2	5	2	19	33
	Situations	(3.27%)	(8.19%)	(3.27%)	(31.14%)	(42.62%)
6.	Overall Rating of the	1	6	6	19	29
	Curriculum	(1.63%)	(9.83%)	(9.83%)	(31.14%)	(47.54%)
7.	Availability of text and reference books in libraray	2 (3.27%)	4 (6.55%)	10 (16.39%)	18 (29.50%)	27 (44.26%)
8.	Institutional Motivation For Co-curricular Activities	1 (1.63%)	6 (9.83%)	7 (11.47%)	22 (36.06%)	25 (40.98%)
9.	Ambience Of Classroom	2	4	17	21	27
	While Studying	(3.27%)	(6.55%)	(27.86%)	(34.42%)	(44.26%)





## **TEACHERS FEEDBACK FORM ON CURRICULUM 2020-21**

## N= 76

	1	2	3	4	5
Syllabus is suitable to the course					
Aims and objectives of the syllabi are well					
defined and clear to teachers and students					
Course content is followed by corresponding					
reference materials					
Sufficient number of prescribed books are					
available in the library					
The course/ syllabus has good balance					
between theory and application					
The books prescribed/listed as reference					
materials are relevant, updated and					
appropriate					
Infrastructural facilities, such as teacher's					
room/carrels, classrooms, reading rooms and					
toilets are available in the department  Tests and examinations are conducted well					
in time with proper coverage of all units in					
syllabus					
The university provides adequate and					
smooth support for projects and research					
facilities					
The university provides adequate funding					
and support to faculty members for					
upgrading their skills and qualification					
The curriculum provides opportunity for the					
conducting research and project related					
activities					
Provision for professional development are					
non discriminatory and fair					



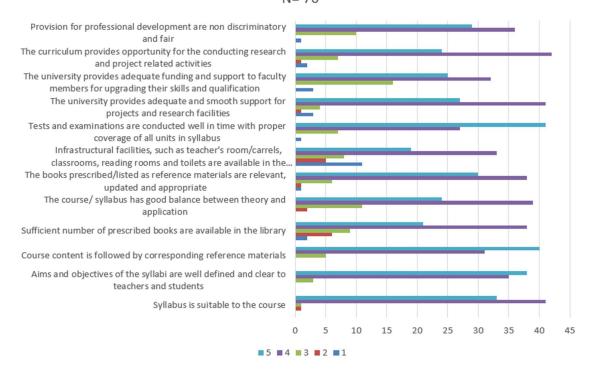
## ANALYSIS OF TEACHERS FEEDBACK FORM ON CURRICULUM 2020-21

## N= 76

	1	2	3	4	5
Syllabus is suitable to the course	0	1	1	41	33
	(0%)	(1.31%)	(1.31%)	(53.94%)	(43.42%)
Aims and objectives of the syllabi	0	0	3	35	38
are well defined and clear to	(0%)	(0%)	(3.94%)	(46.05%)	(50.00%)
teachers and students					
Course content is followed by	0	0	5	31	40
corresponding reference materials	(0%)	(0%)	(6.57%)	(40.78%)	(52.63%)
Sufficient number of prescribed	2	6	9	38	21
books are available in the library	(2.63%)	(7.89%)	(11.84%)	(50.00%)	(27.63%)
The course/ syllabus has good	0	2	11	39	24
balance between theory and	(0%)	(2.63%)	(14.47%)	(51.31%)	(31.57%)
application					
The books prescribed/listed as	1	1	6	38	30
reference materials are relevant,	(1.31%)	(1.31%)	(7.89%)	(50.00%)	(39.47%)
updated and appropriate					
Infrastructural facilities, such as	11	5	8	33	19
teacher's room/carrels, classrooms,	(14.47%)	(6.57%)	(10.52%)	(43.42%)	(25.00%)
reading rooms and toilets are					
available in the department					
Tests and examinations are	1	0	7	27	41
conducted well in time with proper	(1.31%)	(0%)	(9.21%)	(35.52%)	(53.94%)
coverage of all units in syllabus					
The university provides adequate	3	1	4	41	27
and smooth support for projects	(3.94%)	(1.31%)	(5.26%)	(53.94%)	(35.52%)
and research facilities					
The university provides adequate	3	0	16	32	25
funding and support to faculty	(3.94%)	(0%)	(21.05%)	(42.10%)	(32.89%)
members for upgrading their skills					
and qualification	_				
The curriculum provides	2	1	7	42	24
opportunity for the conducting	(2.63%)	(1.31%)	(9.21%)	(55.26%)	(31.57%)
research and project related					
activities			10	26	70
Provision for professional	1 (1 24 04)	0	10	36	29
development are non	(1.31%)	(0%)	(13.15%)	(47.36%)	(38.15%)
discriminatory and fair					



#### ANALYSIS OF TEACHERS FEEDBACK FORM ON CURRICULUM 2020-21 N= 76





## **TEACHER'S FEEDBACK ON CURRICULUM 2021-22**

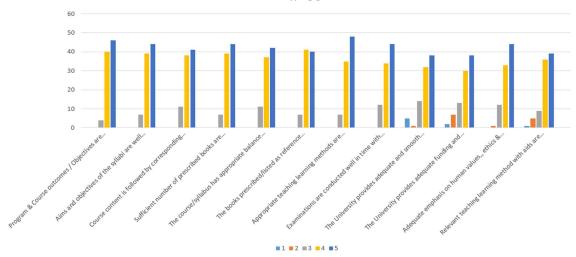
TEAC	EACHER'S FEEDBACK ON CURRICULUM					Extraordinary – 5, Very Good-4, Good-3, Average-2, Poor-1								
₩ arjitba	nsal2709@g	gmail.com (no	ot shared) Sw	itch account		@	P	rogram & C	ourse ou	itcomes / Ob	jectives are	clearly states	S	
									1	2	3	4	5	
Name of th	e Faculty								0	0	0	0	0	
Your answer	r													
								ims and ob tudents	jectives	of the syllabi	are well defi	ned and clea	ar to teachers a	nd
Faculty of									1	2	3	4	5	
Medicir									0	0	0	0	0	
Dentist	ry													
Departmen	it							ourse conto urriculum	ent is fol	lowed by corr	esponding r	eference ma	terials for supp	orting the
Your answer	r								1	2	3	4	5	
									0	0	0	0	0	
The course/syllabus has appropriate balance between theory and practical application						minations abus	are cond	ucted well in	time with pro	oper coverag	e of all units in	the		
	1	2	3	4	5				1	2	3	4	5	
	0	0	0	0	0				0	0	0	0	0	
	The books prescribed/listed as reference materials are relevant, updated and appropriate.						The University provides adequate and smooth support for projects and research facilities.					arch		
	1	2	3	4	5				1	2	3	4	5	
	0	0	0	0	0				0	0	0	0	0	
Appropriate	teaching le	earning meth	nods are prop	oosed in the	curriculum	n.				adequate fu		pport to fac	ulty members f	or
	1	2	3	4	5		upg	grading thei	1	2	3	4	5	
	0	0	0	0	0				0	0	0	4	0	
												O	O	
				dequate emp e Curriculum		human values,	, ethics &	profession	nalism is	incorporate	d in			
					1	2				5				
					0	0	0	0	(	O				
				elevant teach urriculum.	ning learni	ng method wit	h aids ar	e used for	the impl	ementation (	of the			
					1	2	3	4		5				
					0	0	0	0	(	C				
			Ar	Any Suggestions for Improvement in Curriculum										
			Yo	our answer										
				bmit						Ci	ear form			

## **ANALYSIS OF TEACHER'S FEEDBACK ON CURRICULUM 2021-22**

#### N= 90

	1	2	3	4	5
Program & Course outcomes /	0	0	4	40	46
Objectives are clearly states	(0%)	(0%)	(4.44%)	(44.44%)	(51.11%)
Aims and objectives of the syllabi are	0	0	7	39	44
well defined and clear to teachers and students	(0%)	(0%)	(7.77%)	(43.33%)	(48.88%)
Course content is followed by	0	0	11	38	41
corresponding reference materials for supporting the Curriculum	(0%)	(0%)	(12.22%)	(42.22%)	(45.55%)
Sufficient number of prescribed books	0	0	7	39	44
are available in the Library	(0%)	(0%)	(7.77%)	(43.33%)	(48.88%)
The course/syllabus has appropriate	0	0	11	37	42
balance between theory and practical application	(0%)	(0%)	(12.22%)	(41.11%)	(46.66%)
The books prescribed/listed as	0	0	7	41	40
reference materials are relevant, updated and appropriate.	(0%)	(0%)	(7.77%)	(66.66%)	(33.33%)
Appropriate teaching learning methods	0	0	7	35	48
are proposed in the curriculum.	(0%)	(0%)	(7.77%)	(38.88%)	(53.33%)
Examinations are conducted well in	0	0	12	34	44
time with proper coverage of all units in the syllabus	(0%)	(0%)	(13.33%)	(37.77%)	(48.88%)
The University provides adequate and	5	1	14	32	38
smooth support for projects and research facilities.	(5.55%)	(1.11%)	(15.55%)	(35.55%)	(42.22%)
The University provides adequate	2	7	13	30	38
funding and support to faculty members for upgrading their skills and	(2.22%)	(7.77%)	(14.44%)	(33.33%)	(42.22%)
qualifications  Adequate emphasis on human values,	_	1	12	22	4.4
ethics & professionalism is incorporated	0	_	12	33	44
in the Curriculum.	(0%)	(1.11%)	(13.33%))	(36.66%)	(48.88%)
Relevant teaching learning method with	1	5	9	36	39
aids are used for the implementation of the Curriculum.	(1.11%)	(5.55%)	(1.00%)	(40.00%)	(43.33%)

ANALYSIS OF TEACHERS FEEDBACK FORM ON CURRICULUM 2021-22  $${\rm n}{\rm =}\,90$$ 





(Established u/s 3 of the UGC Act, 1956)
No.1 Santosh Nagar, Ghaziabad-201 009, NCR Delhi,
Ph. No. 0120-2743419 Fax No. 0120-2741140 Email-ID: santosh@santoshuniversity.com

## **FEEDBACK FORM**

1.	Name:	

- 2. Alumni: -
- 3. Year/ Batch: -
- 4. Course BDS/ MBBS: -

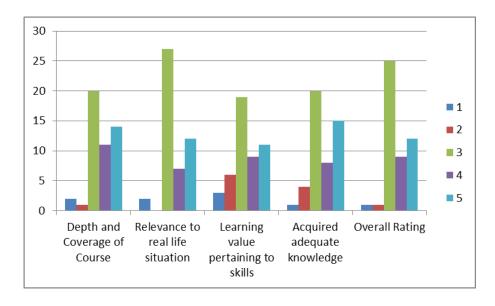
## Rating Scale 1-5 ( 5 being Highest)

1.	Depth and Coverage of Course			
2.	Relevance to real life situation			
3.	Learning value pertaining to skills			
4.	Acquired adequate knowledge			
5.	Overall Rating			

# Analysis of Alumni's feedback on curriculum 2017-18

Total No. of feedbacks (n) = 48

		1	2	3	4	5
	Depth and Coverage of	2	1	20	11	14
1.	Course	(4.16%)	(2.08%)	(41.66%)	(22.91%)	(29.16%)
	Relevance to real life	2	0	27	7	12
2.	situation	(4.16%)	(0%)	(56.25%)	(14.58%)	(25.00%)
	Learning value pertaining	3	6	19	9	11
3.	to skills	(6.25%)	(12.5%)	(39.58%)	(18.75%)	(22.91%)
	Acquired adequate	1	4	20	8	15
4.	knowledge	(2.08%)	(8.33%)	(41.66%)	(16.66%)	(31.25%)
	Overall Rating	1	1	25	9	12
5.		(2.08%)	(2.08%)	(52.08%)	(18.75%)	(25.00%)





- 1. Name: -
- 2. Alumni: -
- 3. Year/ Batch: -
- 4. Course BDS/ MBBS: -

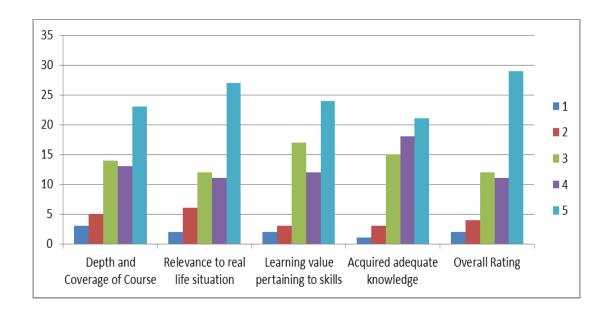
## Rating Scale 1-5 (5 being Highest)

1.	Depth and Coverage of Course			
2.	Relevance to real life situation			
3.	Learning value pertaining to skills			
4.	Acquired adequate knowledge			
5.	Overall Rating			

## Analysis of Alumni's Feedback on curriculum 2018-19

Total No. of feedbacks (n) = 58

		1	2	3	4	5
1.	Depth and Coverage of Course	3 (5.17%)	5 (8.62%)	14 (24.13%)	13 (22.41%)	23 (39.65%)
2.	Relevance to real life situation	2 (3.44%)	6 (10.34%)	12 (20.68%)	11 (18.96%)	27 (46.55%)
3.	Learning value pertaining to skills	2 (3.44%)	3 (5.17%)	17 (29.31%)	12 (20.68%)	24 (41.37%)
4.	Acquired adequate knowledge	1 (1.72%)	3 (5.17%)	15 (25.86%)	18 (31.03%)	21 (36.20%)
5.	Overall Rating	2 (3.44%)	4 (6.89%)	12 (20.68%)	11 (18.96%)	29 (50.00%)





- 1. Name: -
- 2. Alumni: -
- 3. Year/ Batch: -
- 4. Course BDS/ MBBS: -

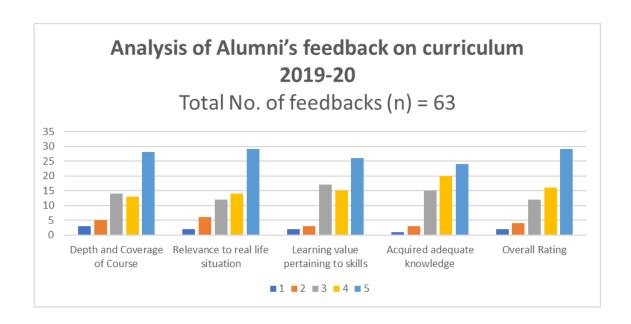
## Rating Scale 1-5 (5 being Highest)

1.	Depth and Coverage of Course			
2.	Relevance to real life situation			
3.	Learning value pertaining to skills			
4.	Acquired adequate knowledge			
5.	Overall Rating			

## Analysis of Alumni's feedback on curriculum 2019-20

Total No. of feedbacks (n) = 63

		1	2	3	4	5
1.	Depth and Coverage of Course	3 (4.76%)	5 (7.93%)	14 (22.22%)	13 (20.63%)	28 (44.44%)
2.	Relevance to real life situation	2 (3.17%)	6 (9.52%)	12 (19.04%)	14 (22.22%)	29 (46.03%)
3.	Learning value pertaining to skills	2 (3.17%)	3 (4.76%)	17 (26.98%)	15 (20.68%)	26 (41.26%)
4.	Acquired adequate knowledge	1 (1.58%)	3 (4.76%)	15 (23.80%)	20 (31.74%)	24 (38.09%)
5.	Overall Rating	2 (3.17%)	4 (6.34%)	12 (19.04%)	16 (25.39%)	29 (46.03%)





## **ALUMNI FEEDBACK FORM 2020-21**

	1	2	3	4	5
Campus environment					
Quality of faculty					
Teaching standards of the Institution					
Quality of Laboratory training offered					
Use of ICT by Faculty					
Placement efforts of the University					
Office Staff					
How would you rate your Institution?					

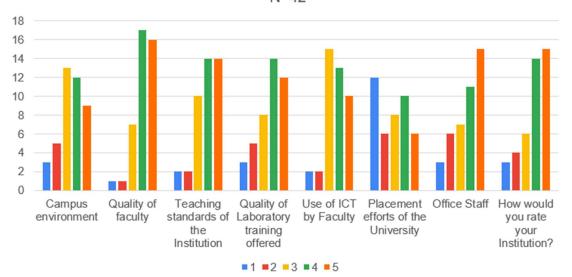


### **ANALYSIS OF ALUMNI FEEDBACK FORM 2020-21**

### N = 42

	1	2	3	4	5
Campus environment	3	5	13	12	9
	(7.14%)	(11.90%)	(30.95%)	(28.57%)	(21.42%)
Quality of faculty	1	1	7	17	16
	(2.38%)	(2.38%)	(16.66%)	(40.47%)	(38.09%)
Teaching standards	2	2	10	14	14
of the Institution	(4.76%)	(4.76%)	(23.80%)	(19.44%)	(19.44%)
Quality of Laboratory	3	5	8	14	12
training offered	(7.14%)	(11.90%)	(19.04%)	(19.44%)	(28.57%)
Use of ICT by Faculty	2	2	15	13	10
	(4.76%)	(4.76%)	(35.71%)	(30.95%)	(23.80%)
Placement efforts of	12	6	8	10	6
the University	(28.57%)	(14.28%)	(19.04%)	(23.80%)	(14.28%)
Office Staff	3	6	7	11	15
	(7.14%)	(14.28%)	(16.66%)	(26.19%)	(35.71%)
How would you rate	3	4	6	14	15
your Institution?	(7.14%)3	(9.52%)	(14.28%)	(19.44	(35.71%)

### ANALYSIS OF ALUMNI FEEDBACK FORM 2020-21 N=42





# Deemed to be University (Established u/s 3 of the UGC Act, 1956)

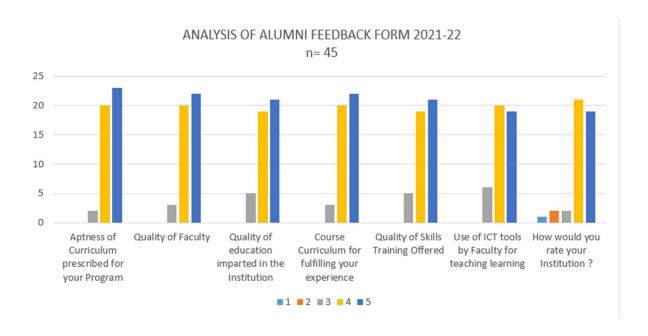
# **ALUMNI FEEDBACK FORM 2021-22**

	Alumni Name	Year of Passing					
	Your answer	Current Designary	ation				
	Faculty of  Medicine  Dentistry	Official Address	Official Address Your answer				
	Department	Mobile Number					
	Your answer	E-mail ID  Your answer					
	Degree Obtained  Your answer	Are you a regist  YES  NO	tered member of Alumni Association				
Employment Obtained 1 Campus Self Effort	Chrough *		Quality of education imparted in the Institution  1				
	Good-4, Good-3, Average-2, Poor-1		5 🔾				
1	rescribed for your Program *		Course Curriculum for fulfilling your experience  1				
Quality of Faculty  1			Quality of Skills Training Offered  1				
Use of ICT tools by Fac	ulty for teaching learning		Course Curriculum Your answer				
3 O 4 O 5 O			Library Your answer				
How would you rate you	ur Institution ?		Infrastructure Your answer				
3 O 4 O 5 O			Hospital Your answer				
Mention at least three p Santosh as an Alumni Your answer	points which make you feel proud to be associ	ated with	Any Other Suggestion of Improvement Your answer				
Any Suggestions			Submit	Clear form			

### **ANALYSIS OF ALUMNI FEEDBACK 2021-22**

N= 45

	1	2	3	4	5
Aptness of Curriculum prescribed	0	0	2	20	23
for your Program	(0%)	(0%)	(4.44%)	(44.44%)	(51.11%)
Quality of Faculty	0	0	3	20	22
	(0%)	(0%)	(6.66%)	(44.44%)	(48.88%)
Quality of education imparted in the	0	0	5	19	21
Institution	(0%)	(0%)	(11.11%)	(42.22%)	(46.66%)
Course Curriculum for fulfilling your	0	0	3	20	22
experience	(0%)	(0%)	(6.66%)	(44.44%)	(48.88%)
Quality of Skills Training Offered	0	0	5	19	21
	(0%)	(0%)	(11.11%)	(42.22%)	(46.66%)
Use of ICT tools by Faculty for	0	0	6	20	19
teaching learning	(0%)	(0%)	(13.33%)	(44.44%)	(42.22%)
How would you rate your Institution	1	2	2	21	19
?	(2.22%)	(4.44%)	(4.44%)	(46.66%)	(42.22%)





(Established u/s 3 of the UGC Act, 1956)
No.1 Santosh Nagar, Ghaziabad-201 009, NCR Delhi,
Ph. No. 0120-2743419 Fax No. 0120-2741140 Email-ID: santosh@santoshuniversity.com

# **FEEDBACK FORM**

1	1	NT	
- 1		Name:	-

- 2. Employers: -
- 3. Year/Batch: -
- 4. Course BDS/ MBBS: -

# Rating Scale 1-5 (5 being Highest)

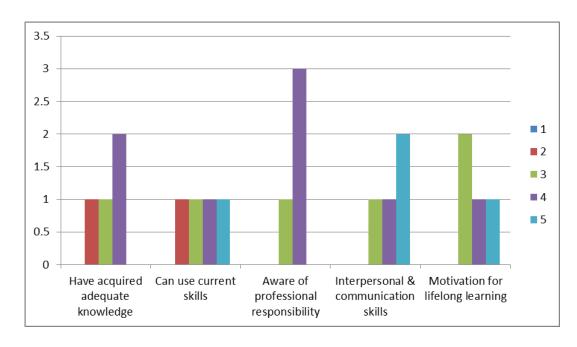
1.	Have acquired adequate knowledge			
2.	Can use current skills			
3.	Aware of professional responsibility			
4.	Interpersonal & communication skills			
5.	Motivation for lifelong learning			

❖ Tick where Applicable

# Analysis of Employer's feedback on curriculum 2017-18

Total no. of feedbacks (n=4)

1.	Have acquired adequate	0	1	1	2	0
	knowledge	(0%)	(25%)	(25%)	(50%)	(0%)
2.	Can use current skills	0	1	1	1	1
		(0%)	(25%)	(25%)	(25%)	(25%)
3.	Aware of professional	0	0	1	3	0
	responsibility	(0%)	(0%)	(25%)	(75%)	(0%)
4.	Interpersonal & communication	0	0	1	1	2
	skills	(0%)	(0%)	(25%)	(25%)	(50%)
5.	Motivation for lifelong learning	0	0	2	1	1
		(0%)	(0%)	(50%)	(25%)	(25%)





### **FEEDBACK FORM**

- 1. Name: -
- 2. Employers: -
- 3. Year/ Batch: -
- 4. Course BDS/ MBBS: -

### Rating Scale 1-5 (5 being Highest)

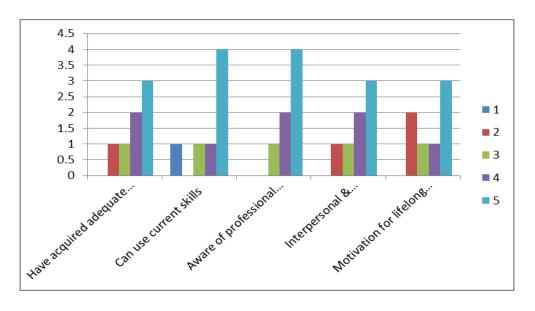
1.	Have acquired adequate knowledge			
2.	Can use current skills			
3.	Aware of professional responsibility			
4.	Interpersonal & communication skills			
5.	Motivation for lifelong learning			

Tick where Applicable

# Analysis of Employer's feedback on curriculum 2018-19

Total no. of feedbacks (n=7)

1.	Have acquired adequate knowledge	0 (0%)	1 (14.28%)	1 (14.28%)	2 (28.57%)	3 (42.85%)
2.	Can use current skills	1 (14.28%)	0 (0%)	1 (14.28%)	1 (14.28%)	4 (57.14)
3.	Aware of professional responsibility	0 (0%)	0 (0%)	1 (14.28%)	2 (28.57%)	4 (57.14)
4.	Interpersonal & communication skills	0 (0%)	1 (14.28%)	1 (14.28%)	2 (28.57%)	3 (42.85%)
5.	Motivation for lifelong learning	0 (0%)	2 (28.57%)	1 (14.28%)	1 (14.28%)	3 (42.85%)





# **FEEDBACK FORM**

- 1. Name: -
- 2. Employers: -
- 3. Year/ Batch: -
- 4. Course BDS/ MBBS: -

# Rating Scale 1-5 (5 being Highest)

1.	Have acquired adequate knowledge			
2.	Can use current skills			
3.	Aware of professional responsibility			
4.	Interpersonal & communication skills			
5.	Motivation for lifelong learning			

Tick where Applicable

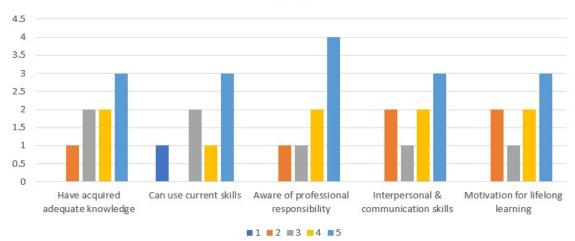
# Analysis of Employer's feedback on curriculum 2019-20

Total no. of feedbacks (n=8)

1.	Have acquired adequate knowledge	0 (0%)	1 (12.50%)	2 (25.00%)	2 (28.57%)	3 (37.50%)
2.	Can use current skills	1 (12.50%)	0 (0%)	2 (25.00%)	1 (12.50%)	3 (37.50%)
3.	Aware of professional responsibility	0 (0%)	1 (12.50%)	1 (12.50%)	2 (28.57%)	4 (50.00%)
4.	Interpersonal & communication skills	0 (0%)	2 (25.00%)	1 (12.50%)	2 (25.00%)	3 (37.50%)
5.	Motivation for lifelong learning	0 (0%)	2 (25.00%)	1 (12.50%)	2 (25.00%)	3 (37.50%)

# Analysis of Employer's feedback on curriculum 2019-20







# **EMPLOYERS FEEDBACK FORM 2020-21**

	1	2	3	4	5
Has acquired adequate knowledge					
Possess technical skills					
Interpersonal skills of the Alumni					
Level of motivation to pursue life long					
learning					
Interpersonal Communication Skill to work					
in a team					
Aware of ethics & professional					
responsibilities.					

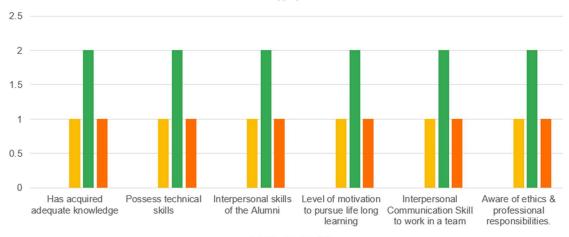


### **ANALYSIS OF EMPLOYERS FEEDBACK FORM 2020-21**

### N=4

	1	2	3	4	5
Has acquired adequate knowledge	0	0	1	2	1
	(0%)	(0%)	(25%)	(50%)	(25%)
Possess technical skills	0	0	1	2	1
	(0%)	(0%)	(25%)	(50%)	(25%)
Interpersonal skills of the Alumni	0	0	1	2	1
	(0%)	(0%)	(25%)	(50%)	(25%)
Level of motivation to pursue life long	0	0	1	2	1
learning	(0%)	(0%)	(25%)	(50%)	(25%)
Interpersonal Communication Skill to work	0	0	1	2	1 1
in a team	(0%)	(0%)	(25%)	(50%)	(25%)
Aware of ethics & professional	0	0	1	2	1
responsibilities.	(0%)	(0%)	(25%)	(50%)	(25%)

# ANALYSIS OF EMPLOYERS FEEDBACK FORM 2020-21





# **EMPLOYER FEEDBACK FORM 2021-22**

EMPLOYER FEEDBACK					Extraordinary – 5, Very Good-4, Good-3, Average-2, Poor-1									
1.	Name of Organizatio	ame of Organization						Has acquired adequate knowledge						
							1	2	3	2	1	5		
2.	Name of the Officer /	Designation					0	0	0			0		
						Possess technical skills								
3.	Name of the Alumni						1	2	3	2	1	5		
							0	0	0		)	0		
4.	Place of Work - Teac Government Hospital	Interpersonal skills of the Alumni												
							1	2	3	4	1	5		
Ext	Extraordinary – 5, Very Good-4, Good-3, Average-2, Poor-1						0	0	0			0		
Le	Level of motivation to pursue life long learning						Would you like to consider our students for future employments							
	1	2	3	4	5	□ No								
	0	$\circ$	$\circ$	0	$\circ$									
						Do the skills	of our Alum	nni match wit	h your emp	oyments / I	Employabi	ility Criteria		
In	Interpersonal Communication Skill to work in a team					Yes No								
	1	2	3	4	5									
	0	0	0	0	0	If "Yes" - Rate	e it on a sca	le of 1 to 5						
							1	2	3	4	5			
A	ware of ethics & profe	essional resp	oonsibilities.				0	0	0	0	0			
	1	2	3	4	5	If "No" - Wha	t wore ver	evneetations	2					
	0	0	0	0	0	Your answer	were your	expectations						



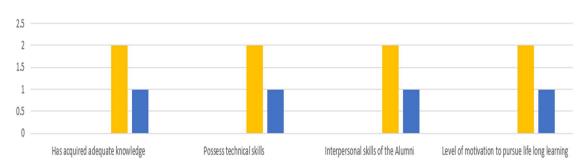
### **ANALYSIS OF EMPLOYER FEEDBACK FORM 2021-22**

N=3

	1	2	3	4	5
Has acquired adequate knowledge	0	0	0	2	1
	(0%)	(0%)	(0%)	(66.66%)	(33.33%)
Possess technical skills	0	0	0	2	1
	(0%)	(0%)	(0%)	(66.66%)	(33.33%)
Interpersonal skills of the Alumni	0	0	0	2	1
	(0%)	(0%)	(0%)	(66.66%)	(33.33%)
Level of motivation to pursue life long	0	0	0	2	1
learning	(0%)	(0%)	(0%)	(66.66%)	(33.33%)
Interpersonal Communication Skill to	0	0	0	2	1
work in a team	(0%)	(0%)	(0%)	(66.66%)	(33.33%)
Aware of ethics & professional	0	0	0	2	1
responsibilities.	(0%)	(0%)	(0%)	(66.66%)	(33.33%)

# ANALYSIS OF EMPLOYER FEEDBACK FORM 2021-22

N=3



■1 ■2 ■3 ■4 ■5

### **PROFESSIONALS FEEDBACK 2021-22**

PROFESSIONAL FEEDBACK						Extent of coverage of course syllabus									
						1	2	3	4	5					
Name of Professional						0	0	0	0	0					
2.	Faculty of  Mark only one oval.				Outcomes	Outcomes are relevant to needs  1 2 3 4 5									
	Medicine Dentistry					0	0	0	0	0					
3.	Specialization				Learning v	Learning value in terms of knowledge & skills									
						1	2	3	4	5					
Extraordinary – 5, Very Good-4, Good-3, Average-2, Poor-1						0	0	$\circ$	0	$\circ$					
Adequate balance in between theory and application															
	1	2	3	4	5										
	0	$\circ$	$\bigcirc$	$\circ$	0										
						Provisions for	rovisions for professional development are non discriminatory and fair								
Meth	nod of conduction of Uni	versity Exams					1	2	3	4	5				
	1	2	3	4	5		0	0	0	0	0				
	0	0	0	0	0										
									!!!						
Provisions for professional development are non discriminatory and fair						Overall impres	sion of prograr	n curriculum							
							1	2	3	4	5				
	1	2	3	4	5		^	_	0	^	^				
	$\cap$	$\bigcirc$	$\bigcirc$	$\bigcirc$	$\bigcirc$		0	$\cup$	0	0	0				

# ANALYSIS OF PROFESSIONALS FEEDBACK 2021-22 N= 71

	1	2	3	4	5
Extent of coverage of course	0	0	6	31	24
syllabus	(0%)	(0%)	(8.45%)	(43.66%)	(33.80%)
Outcomes are relevant to needs	1	0	10	47	13
	(1.40%)	(0%)	(14.08%)	(66.19%)	(18.30%)
Learning value in terms of	1	0	10	31	29
knowledge & skills	(1.40%)	(0%)	(14.08%)	(43.66%)	(40.84%)
Adequate balance in between	0	0	7	46	18
theory and application	(0%)	(0%)	(9.85%)	(64.78%)	(25.35%)
Method of conduction of University	0	1	5	29	36
Exams	(0%)	(1.40%)	(7.04%)	(40.84%)	(50.70%)
Provisions for professional	1	1	6	45	37
development are non discriminatory and fair	(1.40%)	(1.40%)	(8.45%)	(63.38%)	(52.11%)
Overall impression of program	0	0	2	49	20
curriculum	(0%)	(0%)	(2.81%)	(69.01%)	(28.16%)

# ANALYSIS OF PROFESSIONALS FEEDBACK 2021-22 N= 71

