

FEEDBACK FORM

- 1. Name:-
- 2. Students / Teachers / Alumni
- 3. Year/ Batch:-
- 4. Course MBBS/ BDS:-

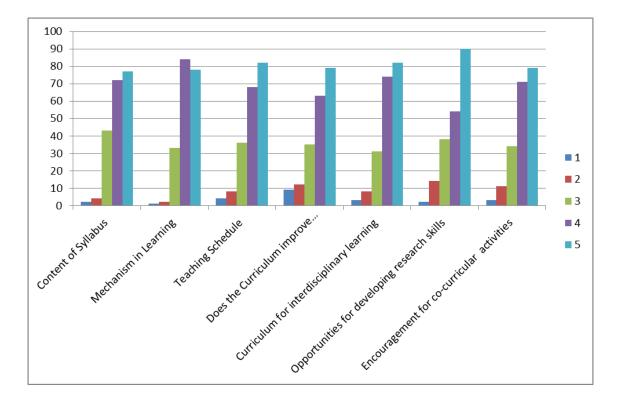
Rating Scale 1-5 (5 being Highest)

1.	Content of Syllabus			
2.	Mechanism in Learning			
З.	Teaching Schedule			
4.	Does the Curriculum improve communication skill			
5.	Curriculum for interdisciplinary learning			
6.	Opportunities for developing research skills			
7.	Encouragement for co-curricular activities			

Tick where Applicable

1.	Content of Syllabus	2 (1.01%)	4 (2.02%)	43 (21.71%)	72 (36.36%)	77 (38.88%)			
2.	Mechanism in Learning	1 (0.50%)	2 (1.01%)	33 (16.66%)	84 (42.42%)	78 (39.39%)			
Э.	Teaching Schedule	4 (2.02%)	8 (4.04%)	36 (18.18%)	68 (34.34%)	82 (41.41%)			
4.	Does the Curriculum improve communication skill	9 (4.54%)	12 (6.06%)	35 (17.67%)	63 (31.81%)	79 (39.89%)			
5.	Curriculum for interdisciplinary learning	3 (1.51%)	8 (4.04%)	31 (15.65%)	74 (37.37%)	82 (41.41%)			
6.	Opportunities for developing research skills	2 (1.01%)	14 (7.07%)	38 (19.19%)	54 (27.27%)	90 (45.45%)			
7.	Encouragement for co-curricular activities	3 (1.51%)	11 (5.55%)	34 (17.17%)	71 (35.85%)	79 (39.89%)			

Analysis of Student Feedback on curriculum 2017-18



Total no. feedbacks (n) = 198



FEEDBACK FORM

- 1. Name:-
- 2. Students / Teachers / Alumni
- 3. Year/ Batch:-
- 4. Course MBBS/ BDS:-

Rating Scale 1-5 (5 being Highest)

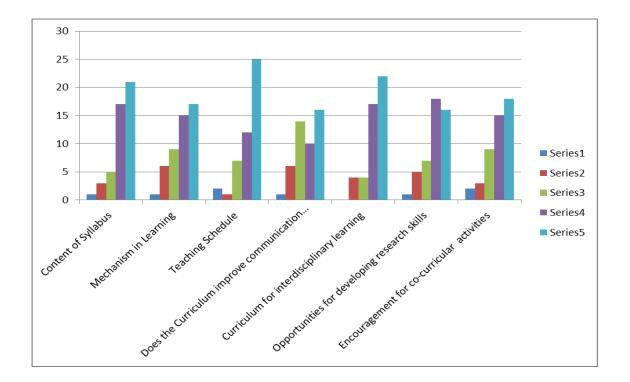
1.	Content of Syllabus			
2.	Mechanism in Learning			
	0			
З.	Teaching Schedule			
4.	Does the Curriculum improve			
	communication skill			
5.	Curriculum for interdisciplinary learning			
6.	Opportunities for developing research			
	skills			
7.	Encouragement for co-curricular			
	activities			
L				

Tick where Applicable

1.	Content of Syllabus	1 (2.12%)	3 (6.38%)	5 (10.63%)	17 (36.17%)	21 (44.68%)
2.	Mechanism in Learning	1 (2.12%)	6 (12.76%)	9 (19.14%)	15 (31.91%)	17 (36.17%)
З.	Teaching Schedule	2 (4.25%)	1 (2.12%)	7 (14.89%)	12 (25.53%)	25 (53.19%)
4.	Does the Curriculum improve communication skill	1 (2.12%)	6 (12.76%)	14 (29.78%)	10 (21.27%)	16 (34.04%)
5.	Curriculum for interdisciplinary learning	0 (0%)	4 (8.51%)	4 (8.51%)	17 (36.17%)	22 (46.80%)
6.	Opportunities for developing research skills	1 (2.12%)	5 (10.63%)	7 (14.89%)	18 (38.29%)	16 (34.04%)
7.	Encouragement for co- curricular activities	2 (4.25%)	3 (6.38%)	9 (19.14%)	15 (31.91%)	18 (38.29%)

Analysis of Teacher's feedback on curriculum 2017-18

Total no. feedbacks (n) = 47





FEEDBACK FORM

- 1. Name: -
- 2. Alumni: -
- 3. Year/ Batch: -
- 4. Course BDS/ MBBS: -

Rating Scale 1-5 (5 being Highest)

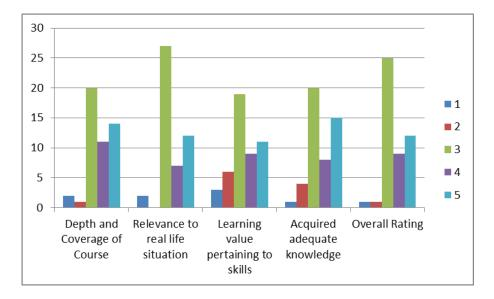
1.	Depth and Coverage of Course			
2.	Relevance to real life situation			
З.	Learning value pertaining to skills			
4.	Acquired adequate knowledge			
5.	Overall Rating			

Tick where Applicable

Analysis of Alumni's feedback on curriculum 2017-18

		1	2	3	4	5
	Depth and Coverage of	2	1	20	11	14
1.	Course	(4.16%)	(2.08%)	(41.66%)	(22.91%)	(29.16%)
	Relevance to real life	2	0	27	7	12
2.	situation	(4.16%)	(0%)	(56.25%)	(14.58%)	(25.00%)
	Learning value pertaining	3	6	19	9	11
З.	to skills	(6.25%)	(12.5%)	(39.58%)	(18.75%)	(22.91%)
	Acquired adequate	1	4	20	8	15
4.	knowledge	(2.08%)	(8.33%)	(41.66%)	(16.66%)	(31.25%)
	Overall Rating	1	1	25	9	12
5.		(2.08%)	(2.08%)	(52.08%)	(18.75%)	(25.00%)

Total No. of feedbacks (n) = 48





FEEDBACK FORM

- 1. Name: -
- 2. Employers: -
- 3. Year/ Batch: -
- 4. Course BDS/ MBBS: -

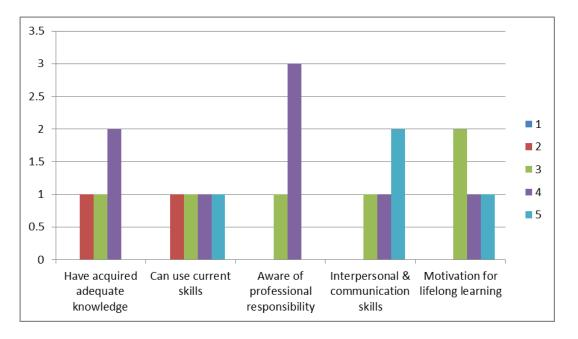
Rating Scale 1-5 (5 being Highest)

1.	Have acquired adequate knowledge			
2.	Can use current skills			
3.	Aware of professional responsibility			
4.	Interpersonal & communication skills			
5.	Motivation for lifelong learning			

✤ Tick where Applicable

1.	Have acquired adequate	0	1	1	2	0				
	knowledge	(0%)	(25%)	(25%)	(50%)	(0%)				
2.	Can use current skills	0	1	1	1	1				
		(0%)	(25%)	(25%)	(25%)	(25%)				
3.	Aware of professional	0	0	1	3	0				
	responsibility	(0%)	(0%)	(25%)	(75%)	(0%)				
4.	Interpersonal & communication	0	0	1	1	2				
	skills	(0%)	(0%)	(25%)	(25%)	(50%)				
5.	Motivation for lifelong learning	0	0	2	1	1				
		(0%)	(0%)	(50%)	(25%)	(25%)				

Analysis of Employer's feedback on curriculum 2017-18



Total no. of feedbacks (n=4)